



VISIT AND KNOW MOTIVE THANKS TO THE MOVIE ON WWW.MOTIVE.IT







INDEX

DELPHI sizes 56-132	pag. 2-3	ROBUS 25-60	pag. 11	
DELPHI sizes 160-355	pag. 4	ROBUS A	pag. 12	1
MONO	pag. 5	STON	pag. 13	
DELFIRE	pag. 6	ENDURO	pag. 14	
DELPHI AT	pag. 7		Offered service factor	pag. 15
вох	pag. 8	NEO WIFI	pag. 16-17	
STADIO	pag. 9		Working conditions	pag. 18
VARIO	pag. 10	NEO-PUMP NEO-SOLAR	pag. 19	
		Configurator	pag. 20	



DELPHI

Motive motors are built according to international standard regulations; each size throughout the construction forms is calculated with reference to the tables of standard IEC 72-1.

The frame, up to 132 included, is made in die casting aluminium alloy, from size 160 up to 355 the frame is made in cast iron.

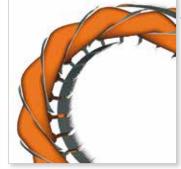
All DELPHI motors are
three-phase,
multiple voltage
multi-frequency 50/60Hz,
F class insulation, (H on request)
S1 continuous duty service,
IP55 protection (IP56, 66 and 67 on request)
IE2 or IE3 efficiency class
tropicalized winding
suitable for inverter power supply

IE2, high efficiency class IE 60034-30 IE3, premium efficiency class IE 60034-30

type	of	power
56		
63		≷
71		4
80	aluminum	0,06kW-11kW
90	alultilitiutti	× ×
100		90
112		o,
132		
160		
180		>
200		5kV
225	cast iron	315
250	Cast II'UII	4kW-315kW
280		¥
315		4
355		

REGISTERED DESIGN

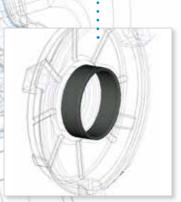




The copper is impregnated with a double layer of insulating enamel to ensure high resistance to electrical, thermal and mechanical stress.

The phases are further isolated by another layer of Nomex film to protect the motors from the voltage peaks that usually occur when the motor is controlled by an inverter.

Bearings selected for their silence and reliability and, for the same objectives, the cage rotor is dynamically balanced.



From type 90, a steel insert is provided in the bearing slot of the aluminum flanges, to resist to radial mechanical forces with a fair degree of security



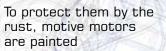
Aiming the maximum protection, the motors are equipped with important details like the pull-resistant cable gland and the combination of bearings with two shields each with rubber seal rings



Cable gland can be easily moved on both the sides of the connection box, thanks to the screw cap

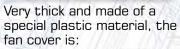
The connection box can be rotated of 360° with steps of 90°



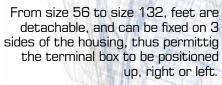




Performance excellence is granted by the low loss CRNO "FeV" magnetic laminations adoption, instead then the usual Semi Processed/Decarb "FePO1". FeV laminations provide higher efficiency, lower heating, energy saving and longer life to insulation materials



- impact resistant
- soundproofing
- scratchproof
- rustproof







SIZES 160-355

Motive three phase motors from size 160 up to size 355 are made in cast-iron and have all those main features of the Delphi series, among which:

• standardized dimensions according to International standards (IEC 72-1)

• multiple voltage and multi-frequency 50/60Hz,

• F class insulation, [oupon request H or H+ (delfire)]

• S1 continuous duty service,

• IP55 protection (IP56, 66 and 67 on request)

tropicalized winding and reinforced insulation

 suitable for inverter power supply* [from 110kW and up we recommend to order the motor with insulated barings (option)]

IE2, high efficiency class IEC 60034-30-1 IE3, premium efficiency class IEC 60034-30-1

Keeping the same sealing system of the whole delphi series, the terminal box up to size 280 is made in aluminum, thus guaranteeing its IP65 protection index without being affected by the usual finishing imperfections of the cast iron

From size 160 up to 280, we mount ZZ auto-lubricated bearings, thus avoiding the need of a periodical regreasing maintenance

Note: during the years 2016 and 2017, the motors size 180-280 might still be equipped by lubricators and open bearings, because of the time needed to update Instead, from size 315 and up, they are provided with lubricators. 4, 6 and 8 poles motors drive end bearings are in fact of open roller type, in order to withstand eventual extraordinary radial loads (see paragraph "components list")


Upon request, motive can anyway mount the terminal box laterally, on the right or the



provided with 3 PTC thermistors that protect the motor and the system by operation anomalies



equipped by lifting eyebolts lone for B3 version (feet fixing), two for B5 version (flange fixing)]



Given the high torque, the fixing from size 180 up is ensured by feet integrally casted with the housing

NOTE: during the years 2016 and 2017, the motors size 160 might still be equipped with detachable feet, because of the time needed to update them

MONO

Motive motors are built according to international standard regulations; each size throughout the construction forms is calculated with reference to the tables of standard IEC 72-1.

The frame is made in die casting aluminium alloy.

All MONO motors are single phase 230V 50Hz. On request 60Hz and special voltages
F class insulation, (H on request)
S1 continuous duty service,
IP55 protection (IP56, 66 and 67 on request) on request extra capacitor for high starting torque



The special winding permits a good starting torque even without a double capacitor start/run

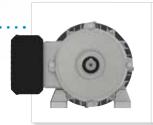
kW	ty	
RVV	2 poles	4 poles
0,18	63A-2	63B-4
0,25	63B-2	71A-4
0,37	71A-2	71B-4
0,55	71B-2	80A-4
0,75	80A-2	80B-4
1,1	80B-2	90S-4
1,5	90S-2	90L-4
2,2	90L-2	100LA-4
3		100LB-4
4		112M-4
	-	



Aiming the maximum protection, the motors are equipped with important details like the pull-resistant cable gland and the combination of bearings with two shields each with rubber seal rings



Feet are detachable, and can be fixed on 3 sides of the housing, thus permittig the terminal box to be positioned up, right or left.





Bearings selected for their silence and reliability and, for the same objectives, the rotor is dynamically balanced.

DELFIRE SERIES, 100°C RESISTANT MOTORS



"DELFIRE" is an innovative range of three phase motors specifically designed to work in an ambient temperature of 100°C, like for instance the one of the ventilation of furnaces and dryers, in S1 continuous duty

The used technology finds its origin in EN 12101-3 fire emergency motors for smoke evacuation, but instead of being intended for working for few hours only, it is designed to offer an S1 continuous duty service and the same lifespam of a normal motor in a normal ambient. The main features are:

 metal cable glands and ventilation, viton gaskets and seals, high temp bearings, steel bearing seats





• defluxed winding for a low temp rise, dual coated magnet wires, increased H class:

- Double impregnation: varnished twice and re-baked. The process assures the coverage of pin holes. The increased solid content layer increases the high voltage capacity of the motor and better protects it against surge voltages. The increased parasitic capacitance gives a higher impulse withstand capacity;

- Gel Coat: the stator is then further protected by an epoxy compound which cures fast under hot conditions. Epoxy has very good fungus resistance properties, thus avoiding tracking failure, drastically reducing the service life of the motor. Epoxy also exhibits very good resistance to alkali as well as acids. Epoxy coating also allows for condensing humidity. The smoothly finished surface does not allow liquid water to stay on the windings

type	pole	of	kW		
71					
80					
90		aluminum	0,18 - 7,5		
100		alultilitutti	U, 1U - 7,J		
112	2, 4, 6				
132					
160					
180		cast iron	7,5 - 37		
200					

THREE-PHASE SELF-BRAKING MOTORS - SERIES DELPHI AT

Delphi ATDC, AT24, ATTD and ATTD24 series self-braking motors use one or 2 spring-pressure brakes, firmly spliced onto a cast iron shield at the back of the motor.

These motors include a series of characteristics normally considered options by other brands, like:

- -The standard hand lever permits to release the brake, making it possible to move manually he shaft,
- -The PTO thermal protectors in the winding are a standard up to size 132. PTC are a standard from size 160 and up
- Easy separate connection of the brake in case that the motor is connected to an inverter.

On ATDC and ATTD, the separate brake power supply is achieved, whenever needed, by connecting directly to the brake terminal board located inside the motor terminal box.

On AT24 and ATTD24, the 24Vdc single or double brakes are designed to be directly connected to an inverter (usually having a 24Vdc plug)

On request, the brakes can be modified to be extremely silent for usage in special environments like theatres.



				ATDC				AT2		ATDC AT24	ATTD ATTD24	
IEC Type	Static max braking torque	standard vers. braking time no-load	"TA version" braking time no-load	input voltage on rectifier	output voltage to brake	brake power	Static max braking torque	Static min braking torque	Braking time no-load	brake power	extra Kg on std	extra Kg on std
туре	[Nm)	[Sec]	[Sec]	[Vac]	[Vdc]	[W]	[Nm]	[Nm]	[Sec]	[W]		
AT63	4,5	0,15	<0,05	220-280 (opt. 380-480)	99-126 (opt. 171-216)	20	4,5	4,0	0,06	20	+4	+7,5
AT71	8,0	0,15	<0,05	220-280 (opt. 380-480)	99-126 (opt. 171-216)	28	4,5	4,0	0,06	20	+5	+9
AT80	12,5	0,20	<0,05	220-280 (opt. 380-480)	99-126 (opt. 171-216)	30	10,0	9,0	0,09	25	+5,5	+10
AT90	20,0	0,25	<0,05	220-280 (opt. 380-480)	99-126 (opt. 171-216)	45	16,0	12,0	0,11	45	+6	+11
AT100	38,0	0,30	<0,05	220-280 (opt. 380-480)	99-126 (opt. 171-216)	60	32,0	28,0	0,14	60	+7	+12,5
AT112	55,0	0,35	<0,05	380-480	171-216	65	60,0	55,0	0,15	65	+10	+19
AT132	90,0	0,40	<0,05	380-480	171-216	90	90,0	80,0	0,16	85	+12	+23
AT160	160,0	0,50	<0,05	380-480	171-216	110	160,0	130,0	0,21	105	+22	+42
AT180	250,0	0,50	<0,05	380-480	171-216	130					+32	+62
AT200	420,0	0,50	<0,05	380-480	171-216	140					+40	+77
AT225	450,0	0,50	<0,05	380-480	171-216	160					+52	+100
AT250	550,0	0,50	<0,05	380-480	171-216	170					+80	+155
AT280	900,0	0,50	<0,05	380-480	171-216	360					+106	+209
ATTD/ATTD24	ATTD=					ATTD=	ATTD24=			ATTD24=		
ATTU/ ATTU24	ATDCx2					ATDCx2	AT24 x 2			AT24 x 2		

BOX

вох	motor type	max Nm (4 poles)
25	56	13
30	56-63	19
40	63-71	39
50	63-71-80	74
63	71-80-90	135
75	80-90-100-112	205
90	80-90-100-112	360
110	90-100-112-132	675
130	90-100-112-132	850
150	100-112-132-160	1200

From type 75 and up, 2 taper roller bearings are mounted on the wormshaftmwheel.

Moreover, the combination of this characteristic and 2 nilos (mounted on size 75 and up to keep lubrication grease inside the bearings even when they are not touched by the oil bath), permits the mounting of the whole BOX range, from the size 25

to the size 150, in the positions V5 and V6 without any need of additional interventions.


The new patented
"BOX" series of
worm gear units is
made with die-casting aluminium housing from size 25 up
to 90, and in cast
iron from size 110.

The housing has been designed with parametric three-dimensional CAD SW supported by programs of analysis of the thermal dissipation capacity and the structural resistance/deformation.


Lubrication is already provided by motive with long-life synthetic oil up to size BOX90, and with mineral oil from size BOX110.

The gear unit is equipped with a full set of filler, level and breather plugs, permitting all mounting positions and facilitating the management of the stock.









Mounting positions B6 or B7 are also permitted on all the BOX series, thanks to the adoption of 2RS autolubricated bearings on the output gear.

In conclusion, the whole BOX series can be mounted in any position with no need of specifications in the order.

An epoxy paint coat cancels the negative effects of the aluminium porosity and protects the housing from oxidation.





In order to increase silence, efficiency and duration, the wormshaft is made in case hardened steel and ground machined, while the worm wheel is in shell cast ZCuSn12 bronze.

2 safety plastic covers on the output are always provided to protect BOX during transportation and storage, and then the user from accidental contacts with moving parts





Mating surfaces are machined for a perfect planarity.

STADIO

Design features

STADIO construction is modular and therefore it can be supplied as a separate unit to be mounted on any type of fitted geared motor (PAM).

It is not requested any part premounting on the motor shaft.

Like all connectable motive motors and gearboxes, STADIO is supplied by Motive with synthetic oil suitable for the whole lifetime. No maintenance requested.

Like all connectable gearboxes and motors manufactured by Motive, the whole STADIO range can be mounted in any position with no need of specifications in the order.

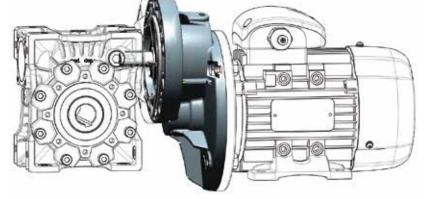
The pre-stage unit cannot be used by itself, but only coupled with another reduction unit.

A powder paint coat cancels the negative effects of the aluminium porosity and protects the housing from oxidation.

In order to increase silence, efficiency and duration, gears are made in case hardened (HRC59-63) tempered steel 20CrMnTi (UNI7846) accurately ground on the involute.



	motor flange
STADIO-63	63B5
STADIO-71	71B5
STADIO-80	80B5
STADIO-90	90B5



VARIO




Each VARIO is equipped with filler, level and breather plugs to make it suitable for any mounting position.

The new planetary cone disc variators of the patented series VARIO are built in an aluminium die-casted housing in 3 sizes: small, medium and large, respectively for motors of IEC size 63, 71 and 80.



VARIO can operate in both directions, input and output shafts rotate in the same direction. Hand wheel can be fitted to both sides of control box for convenient installation.

Each VARIO is equipped with filler, level and breather plugs to make it suitable for any mounting position.




TC double lip oil seals.

The oil bath operation provides high efficiency, low noise, vibration free running.



The closed input flange is an integral part of VARIO casing, preventing oil leaks possibilities.

A filler plug is magnetic too, in order to maintain clean the lubricant and extend the maintenance



VARIO	motor type	max kW (4 poles)
VARIO-S	63	0,13-0,18
VARIO-M	71	0,25-0,37
VARIO-L	80	0,55-0-75

The standard unit is including the motor B5 flange connection, but it allows to fix the detachable foot too, reducing stock levels and allowing quick delivery.



The housing and flanges are blasted and then painted, to cancel the negative effects of the aluminium porosity and protect VARIO from oxidation.

ROBUS 25-60

Uniquely contoured, rigid, precise, monobloc, cast iron Body, Base and Flange ensure extreme robustness.



A large top cover in light weight aluminium alloy facilitates the inspection

Modular design with detachable output flange and foot base allows easy and quick conversion between foot and flange mounting

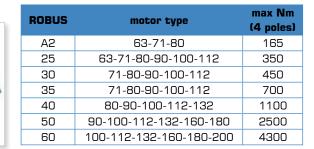






Various detachable foot bases in solid cast iron make Robus interchangeable with any other

gearbox brand REGISTERED DESIGN





Easy to examine and maintan.

Minimum maintenance requirement. All sizes are supplied with long-life synthetic oil.



IEC flange and hollow shaft.

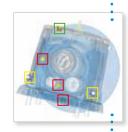
Choice of hollow input flanges permits direct mounting of any standard motor



Unique construction of Robus makes it possible to mount any size in any position.

This flexibility is achieved by:

+ ZZ autolubricating bearings on input and output shaft



6 interchangeable plugs, including one breather plug and a level plug Please note that the vent plug also allows you to reduce the internal pressure on seals, and thus increases the efficiency of the gearbox



+ mechanical parts locked in their positions by snap rings and spacers. This also ensures better absorbtion of axial thrust and prolongs the life of bearings

ROBUS-A



Main body of a single piece of aluminum, for an optimal compromise between weight, rigidity and precision



Modular design with detachable output flange and foot base allows easy and quick



conversion between foot and flange mounting

A removable base, with several fixing holes, makes ROBUS-A interchangeable with most of the gearboxes brands





IEC flange and hollow shaft. Choice of hollow input flanges permits direct mounting of any standard motor

Minimum maintenance requirement. All sizes are supplied with long-life synthetic oil.



Unique construction of Robus-A makes it possible to mount any size in any position.

This flexibility is achieved by:

+ ZZ autolubricating bearings on input and output shaft



+ 4 interchangeable plugs, including one breather plug and a level plug Please note that the vent plug also allows you to reduce the internal pressure on seals, and thus increases the efficiency of the gearbox



+ mechanical parts locked in their positions by snap rings and spacers. This also ensures better absorbtion of axial thrust and prolongs the life of bearings



STON

REGISTERED DESIGN



Uniquely contoured, rigid, precise, monobloc, cast iron Body, Base and Flange ensure extreme robustness.



2 or 3 reduction stages inside the same body, in order to have a wider and more reliable range of ratios



A modular design with detachable output flange and integral feet permits the easy and fast conversion between flange or foot mounting



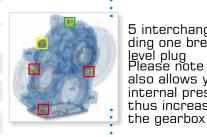
IEC flange and hollow shaft.

Choice of hollow input flanges permits direct mounting of any standard motor

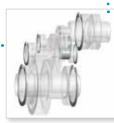


Unique construction of Ston makes it possible to mount any size in any position. This flexibility is achieved by:

+ ZZ autolubricating bearings on input and output shaft



5 interchangeable plugs, including one breather plug and a level plug Please note that the vent plug also allows you to reduce the internal pressure on seals, and thus increases the efficiency of



+ mechanical parts locked in their positions by snap rings and spacers. This also ensures better absorbtion of axial thrust and prolongs the life of bearings

STON	motor type	max Nm (4 poles)
3	63-71-80-90-100-112	300
4	71-80-90-100-112	450
5	71-80-90-100-112	700

ENDURO

ROBL

D p

Uniquely contoured, rigid, precise, monobloc, cast iron Body, Base and Flange ensure extreme



A modular design with detachable output flange and integral feet permits the easy and fast conversion between flange or foot mounting

Bevel gears in the middle stage, to be more silent and, at the same time, reach a higher service factor

REGISTERED DESIGN



IEC flange and hollow shaft.

Choice of hollow input flanges permits direct mounting of any standard motor



Unique construction of Enduro makes it possible to mount any size in any position. This flexibility is achieved by:

+ ZZ autolubricating bearings on input and output shaft.



5 interchangeable plugs, including one breather plug and a level plug Please note that the vent plug also allows you to reduce the internal pressure on seals, and thus increases the efficiency of the gearbox



+ mechanical parts locked in their positions by snap rings and spacers. This also ensures better absorbtion of axial thrust and prolongs the life of bearings

ENDURO	motor type	max Nm (4 poles)
3	63-71-80-90-100	230
4	71-80-90-100-112	400
5	71-80-90-100-112	600

Offered service factor

The service factor of a gearbox is its capacity to withstand operating load and overloads, a certain number of starts, the duration of operating time, and mechanical shocks and vibrations. Thus, higher the service factor, greater is the possibility of trouble-free operation and increased life. Without aiming to be completely exhaustive, we list here the main features that influence the service factor:

The monobloc body provides higher rigidity and mechanical robustness.



Use of high strength steels and case hardening to 58 ±2 HRC reduce the wear rate in wheels. All cylindrical

> gears are profile ground to Din 3962 class 6 accuracy for low noise and high efficiency.

Optimal ratios (between 2 and 6) in the several stages.

together with appropriate centre distances. result in higher number of teeth and size (module) of each wheel and better

torque transmission fractioning through various stages.

Dual bearing support on the input shaft ensures precise alignment of the first stage gears and reduces

vibrations and consequent dear wear.



Oversized bearings, allow the gearbox to withstand higher operating loads.





Amongst all parts, the last stage gears are subjected to highest




mechanical stresses. Higher centre distance which in turn results in higher module considerably increases the service factor.

Mechanical parts locked in their position by snap rings and spacers. This ensures better absorbtion of axial thrust and prolonas the life of

bearings.





The surface is exposed to a bombardment of micro-spheres that induces compression and increases further the fatique resistance.



If the intermediate shaft is rigidly supported on both ends, with no overhang wheel, imparts greater flexural strengh and smoother meshing.



Smaller overhang of output shaft from supporting bearing in order to withstand higher radial loads.

NEO WIFI

The purpose of an integrated motorinverter is to save time and reduce costs in the study, installation, wiring, programming and testing of the motor + inverter system, as well as the dangers due to errors associated with these operations. However, before the NEO-WiFi, there were factors that limited the availability of motor-inverters: the degree of protection that was needed (motors can be installed out in the open, while inverters could not) and the fact that the motor-inverter, and therefore its keypad, remain removed from whoever is commanding it (imagine, for example, a ventilator that is on a roof). Motive has solved both problems with NEO-WiFi, patented, easy to use, IP65, with removable control panel, remotable wireless, powered by induction when placed in its housing on the motor or by lithium rechargeable batteries. While possessing the most advanced features of the other inverters, NEO-WiFi, thanks to its innovative solutions, is designed as a competitive and user-friendly turnkey integrated system, with all parts, motor, inverter and control designed for outdoor use, and with standard remote control. The manufacturers of pumps, fans, and other machines can thus offer a finished "plug-in" product, without delegating risky and costly installations to their customers. Their customers need only to insert the plug, wherever it is installed, and decide if they want to bring the keypad with them.



Programming and control, that is also remote and wireless. A drastic reduction of installation costs.







and eliminate fragile and complicated connectors, the keypad is automatically powered by induction when the panel is housed in the lid of the NEO, or, when remote controlled, it is automatically powered by rechargeable batteries that are provided standard, or by BLOCK.



High degree of protection, against dust and water, for outdoor use.




Modbus



The keypad can be positioned or removed from its seat without any tools, because it adheres to it with 4 magnets.







Rotatable keypad.



The keypad is available in two versions: with or without analogue controls.



Incorporated filters of NEO-Wifi-11 and NEO-WiFi-22 make them suitable for

industrial environment EMC. NEO-WiFi-3 EMC is compatible not just with Industrial environment, but also light industrial, commercial and residential environments.

Any NEO can be fixed to a wide range of motors of different power and size.



The keypad can be fixed to a metal wall with its magnets or to a concrete wall using inserts.





With PC, smartphone and tablet interface SW for program setting, command and event analysis



Power range of motors that can be connected (at 400Vac)

motor-kW	0,25	0,37	0,55	0,75	1,1	1,5	1,9	2,2	3	4	5	5,5	7,5	9,2	11	15	18,5	22
NEO-WiFi-3kW																		
NEO-WiFi-11kW																		
NEO-WiFi-22kW																		

Size range of IEC motors that can be connected

motor-IEC type	71		80		90	10	00	1′	12	10	32	160	180	
NEO-WiFi-3kW														
NEO-WiFi-11kW														
NEO-WiFi-22kW														







			1 A C C C C C C C C C C C C C C C C C C		
Physical quantity	Symbol	UOM	NEO-WiFi-3kW	NEO-WiFi-11kW	NEO-WiFi-22kW
Inverter protection degree	IΡ		IP65		
Inverter supply voltage	V _{1n}	V	3x 200-460		
Inverter supply frequency	f _{1n}	Hz	50-60		
Inverter output frequency	f ₂	Hz	200% f _{1n} [f ₂ 0-100Hz with f _{1n} 50Hz]		
Rated output current from the inverter (to the motor)	l _{2n}	А	7.0	22	45
Maximum Starting torque / Rated torque ratio	Cs/Cn	Nm	150%	200% (7,5kW) 160% (11kW)	150%
Maximum WiFi keypad-inverter communication distance out in the open		mt	20		



Further characteristics	NEO-WiFi-3kW	NEO-WiFi-11kW	NEO-WiFi-22kW
Motor control	V/F	vectorial	vectorial
Synchronous motors control	NO	optional	optional
Programmer with built-in clock and battery (to make it possible to plan starts and stops)	NO	YES	YES
EMC for INDUSTRIAL ENVIRONMENT (ref. EN 50081-2, para 5)	YES	YES Class A - Cat C2	YES Class A - Cat C2
EMC for DOMESTIC, COMMERCIAL AND LIGHT INDUSTRIAL ENVIRONMENT (ref. EN 50081-1, para 5)	YES Class A – Cat C1	optional	optional
3PH power knife switch	optional	optional	optional
Communication Protocol (from November 2014)	MODBUS	MODBUS	MODBUS
Internal braking resistances	YES	YES	YES

NEO-PUMP

VFD for the automatic control of water pumping systems.









Know NEO-PUMP on

https://www.youtube.com/watch?v=7y1J4rFUVy8

Physical quantity	Symbol	UOM	NEO-PUMP-3kW	NEO-PUMP-11kW
NEO protection degree			IP65	IP65
Inverter supply voltage	V_{1n}	V	3 x 200-460	3 x 200-460
Inverter supply frequency	f ₁	Hz	50-60	50-60
Inverter output frequency	f ₂	Hz	max f ₁ x 110%	max f ₁ x 110%
Rated output current from the inverter (to the motor)	I _{1n}	А	8.0	25

Further characteristics	NEO-PUMP-3kW	NEO-PUMP-11kW
Programmer with built-in clock and battery (to make it possible to plan starts and stops)	NO	YES
Communication Protocol	MODBUS	MODBUS
EMC for INDUSTRIAL ENVIRONMENT (ref. EN 50081-2)	YES	YES Class A - Cat C2
EMC for DOMESTIC, AND LIGHT INDUSTRIAL ENVIRON-MENT (ref. EN 50081-1, para 5)	YES Class A - Cat C1	optional
Programmable by motive wifi keypad	YES	YES
Programmable by PC	YES	YES
Programmable by smartphone/tablet	YES	YES

NEO-SOLAR

Island or hybrid drive for solar pumps and motors



Know NEO-SOLAR on

https://www.youtube.com/watch?v=zjJV6oSiLDA

Physical quantity	UOM	NEO-SOLAR-3kW	NEO-SOLAR-11kW	
NEO protection degree		IP65		
Min starting voltage (from solar panels)	V	160Vdc		
Stop voltage (from solar panels)	V	110Vdc		
Max voltage (from solar panels)	V	650Vdc		
Motor rated voltage and frequency	V Hz	3PH 190-460Vac +/- 5% 50/60Hz		
Supply frequency to motor	Hz	20-110%		
Max output current from NEO-SOLAR to motor	А	7	22	

Further characteristics	NEO-SOLAR-3kW	NEO-SOLAR-11kW
Programmer with built-in clock and battery (to make it possible to plan starts and stops)	NO	YES
Communication Protocol	MODBUS	MODBUS
MSPT working, to reach the max water quantity permitted by the sun	YES	YES
Constant pressure working	YES	YES
Programmable by motive wifi keypad	YES	YES
Programmable by PC	YES	YES
Programmable by smartphone/tablet	YES	YES

CONFIGURATOR

Configure what you need by this automatic consultant, and get CAD files and data sheets

Motive configurator allows you to shape Motive products, combine them as you want, and finally to download 2D/3D CAD drawings, and a PDF datasheet.

Search by performance

If you're not sure about the best products combination that you should select for your purpose, you can input your wishes, like final torque, final speed, use, etc, and the configurator will act like a consultant.

It will give you a list of applicable product configurations; you can then download a PDF data sheet featuring performance data and dimensional drawings for each configuration, as well as 2D and 3D drawings.

Search by product

To be used if you already know the product configuration that you want, and you just want to get quicker a PDF data sheet featuring performance data and dimensional drawings for 2D and 3D drawings.



free access without login http://www.motive.it/configuratore.php



TERMS OF SALE AND GUARANTEE

ARTICLE 1

GUARANTEE

1.1 Barring written agreements, entered into between the parties hereto each time, Motive hereby guarantees compliance with specific agreements.

The guarantee for defects shall be restricted to product defects following design, materials or manufacturing defects leading back to Motive.

The quarantee shall not include:

- * Faults or damages ensuing from transport. Faults or damages ensuing from installation defects; incompetent use of the product, or any other unsuitable use.
- * Tampering or damages ensuing from use by non-authorised staff and/or use of non-original parts and/or spare parts;
- * Defects and/or damages ensuing from chemical agents and/or atmospheric phenomena (e.g. burnt out material, etc.); routine maintenance and required action or checks;
- * Products lacking a plate or having a tempered plate.
- 1.2 Returns to credit or replace will be accepted only in exceptional cases; however returns of goods already used to credit or replace won't be accepted in any case.

The guarantee shall be effective for all Motive products, with a term of validity of 12 months, starting from the date of shipment.

The guarantee shall be subject to specific written request for Motive to take action, according to statements, as described at the paragraphs herein below. By virtue of aforesaid approval, and as regards the claim, Motive shall be bound at its discretion, and within a reasonable time-limit, to alternatively take the following actions:

- a) To supply the Buyer with products of the same type and quality as those having proven defective and not complying with agreements, free ex-works; in aforesaid case, Motive shall have the right to request, at Buyer's charge, early return of defective goods, which shall become Motive's property;
- b) To repair, at its charge , the defective product or to modify the product which does not comply with agreements, by performing aforesaid action at its facilities; in aforesaid cases, all costs regarding product transport shall be sustained by the Buyer.
- c) To send spare parts free of charge: all costs regarding product transport shall be sustained by the Buyer.
- 1.3. The guarantee herein shall assimilate and replace legal guarantees for defects and discrepancies, and shall exclude any other eventual Motive liability, however caused by supplied products; in particular, the Buyer shall have no right to submit any further claims.

Motive shall not be liable for the enforcement of any further claims, as of the date the guarantee's term of validity expires.

ARTICLE 2 CLAIMS

2.1. Claims, regarding quantity, weight, gross weight and colour, or claims regarding faults and defects in quality or compliance, and which the Buyer may discover on goods delivery, shall be submitted by a max. 7 days of aforesaid discovery, under penalty of nullity.

ARTICLE 3 **DELIVERY**

- 3.1. Any liability for damages ensuing from total or partial delayed or failed delivery, shall be excluded.
- 3.2. Unless differently communicated by written to the Client, the transport terms have to be intended ex-works.

PAYMENT

- 4.1. Any delayed or irregular payments shall entitle Motive to cancel ongoing agreement, including agreements which do not regard the payments at issue, as well as entitling Motive to claim damages, if any. Motive shall, however, have the right, as of payment's due date and without placing in arrears, to claim interest for arrears. to the extent of the discount rate in force in Italy, increased by 12 points. Motive shall also have the right to withhold material under repair for replacement. In the case of failed payment. Motive shall have the right to cancel all quarantees of materials, as regards the insolvent Client.
- 4.2. The Buyer shall be bound to complete payment, including cases whereby claims or disputes are underway.



DOWNLOAD
TECHNICAL CATALOGUES
AND MANUALS
FROM WWW.MOTIVE.IT

ALL DATA HAVE BEEN WRITTEN AND CHECKED WITH THE GREATEST CARE.
WE DO NOT TAKE ANY RESPONSIBILITY FOR POSSIBLE ERRORS OR OMISSIONS.
MOTIVE CAN CHANGE THE CHARACTERISTIC OF THE SOLD ITEMS ON HIS FIRM OPINION AND IN EVERY MOMENT.

ASK OUR FURTHER CATALOGUES:









Motive s.r.l.

Via Le Ghiselle, 20

25014 Castenedolo (BS) - Italy

Tel.: +39.030.2677087 - Fax: +39.030.2677125

web site: www.motive.it e-mail: motive@motive.it





AREA DISTRIBUTOR